BCRG Community Forum May 2019 Dan Hunt – Regional Manager





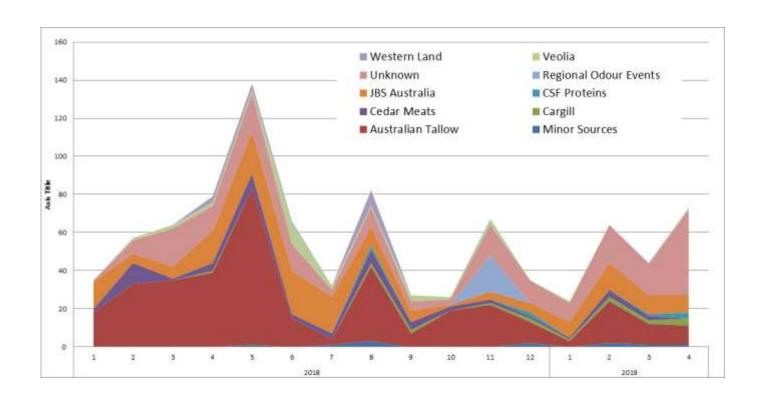
Analysis of Odour Pollution Reports

Brooklyn Odour Reports

Bit of a spike this April, but a lot of reports where the wind direction was inconsistent with known sources, even though descriptions matched. So lots of unknown source reports in April.

Ongoing monthly inspections of top odour report source

Australian Tallow Producers





Odour Monitoring Survey

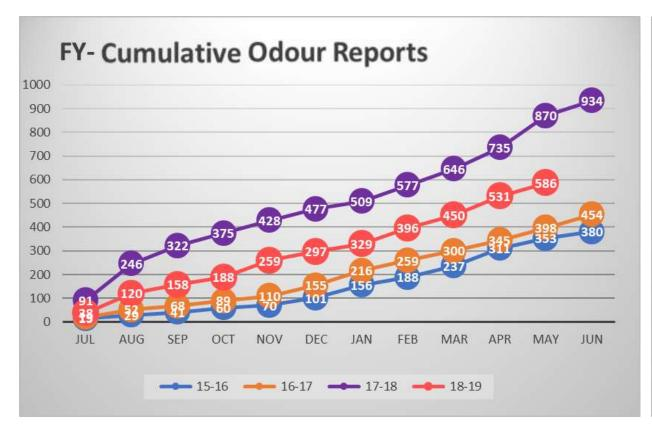
Odour Monitoring Survey 2019/ Planning for this year

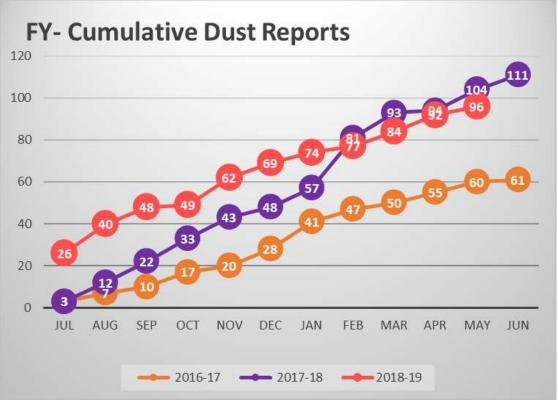
- 462 Individual Odour Checks across 21 surveys
- Residential monitoring in:
 - Brooklyn
 - Yarraville
 - West Footscray
 - Sunshine
- Industrial monitoring around major industry in Brooklyn





Pollution Reports





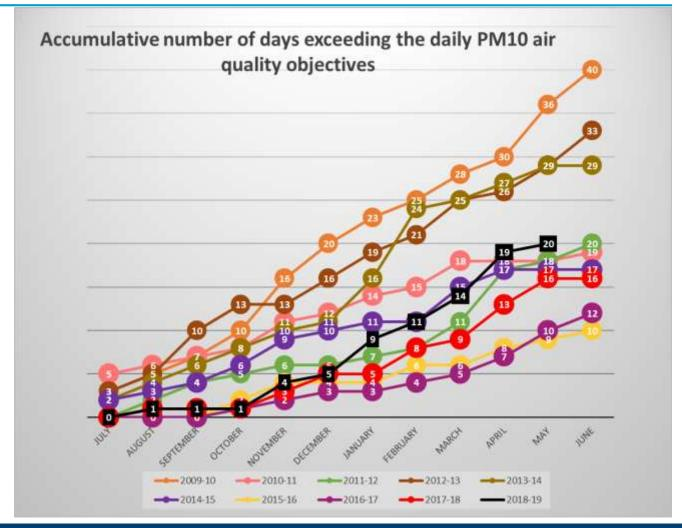


Pm10 Exceedances

20 days with PM10 Exceedances in FY 2018-19

Meteorological data Assessment shows that:

- 17th January 2019: South Westerly winds, PM10 exceedance also recorded at Footscray. Transport from precinct not supported by prevailing SW winds.
- 14th January 2019: South Westerly winds, Transport from precinct not supported by prevailing SW winds.
- 5 exceedances in April. During April there were strong northerly winds (up to 70 km/h) and low rainfall (6.6mm).

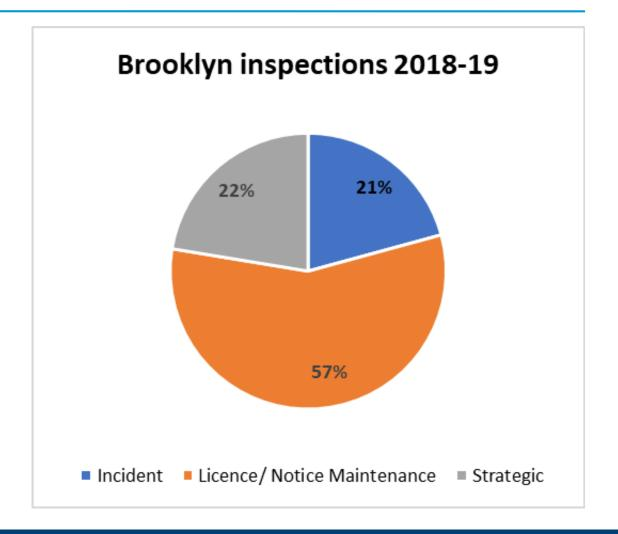




Brooklyn Inspections (All sectors) 2018-2019 FY

187 inspections conducted by officers in Brooklyn 2018-2019:

- Licence Compliance / Notice
 Compliance: 57%
- Pollution Incident: 21%
- Strategic Inspection: 22%

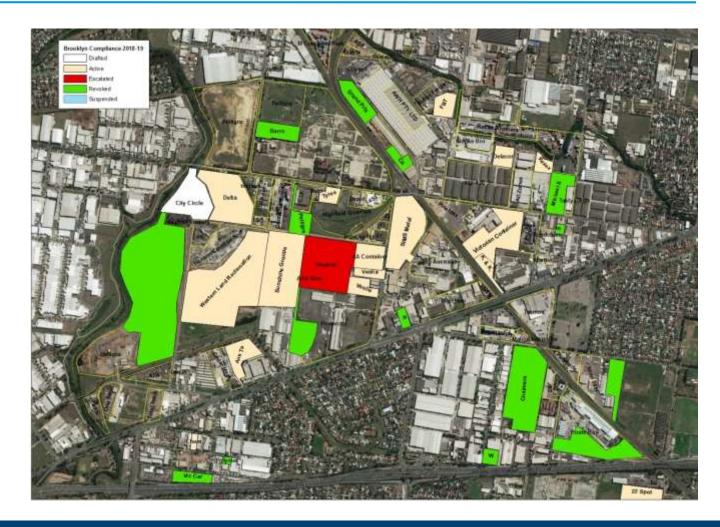






Brooklyn from Jan 2018 to 19 (All sectors)

- 40 Notices have been issued to the Brooklyn area over 2018 / 2019 FY:
- 3 currently in draft and will be served upon operators in June
- 8 of these notices were a direct result of our patrols during high risk dust days based on weather forecasts





Brooklyn as of May 2019 (All sectors)

24 Notices are currently active in Brooklyn

• Dust: 10

• Odour: 4

Water, Stockpile, Rehabilitation and

Chemicals: 10





Thank You





